## 218<sup>th</sup> Regular Open Seminar (2017 May 23)

## Title : Microscopic control for chemical treatment in wood flow forming

Speaker : Soichi Tanaka (Mission Research Fellow, RISH Kyoto University)

Related RISH mission : Mission 4 (Development and Utilization of Wood-based Sustainable Materials in Harmony with the Human Living Environment)

### Abstract :

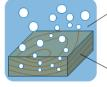
Wood flow forming is a new wood processing technique that has recently been developed. The flow-formed wood is known to have far higher bending strength than wood block and conventional wood-based materials. In this technique, bulk wood is processed into the compact with a favorite form by being compressed and flowed into a metal mold.

The compact whose raw material was not chemically treated, however, decomposed if the compact was soaked in boiled water for 1 hour. Therefore, the wood raw material before compressed is required to be chemically treated, to obtain a stable compact by preventing the unstable amorphous structure in cell walls from absorbing water and from becoming the origin of decomposition.

In the chemical treatment, the wood raw material was impregnated by a solution of chemical substance and subsequently conditioned to evaporate solvent (Figure 1). In the compact whose raw material was chemically treated, however, the unstable region still remained (Figure 2).

## (i) Impregnation process

:Injection of solution into wood



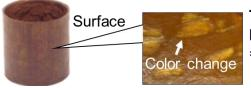
 Solution of chemical substance

Wood raw maerial

# (ii) Conditioning process : Evaporating solvent Solvent (Water)

Fig. 1 Chemical treatment of wood raw material before flow forming process.

### Compact with treatment



The shape was fixed. But <u>unstable area</u> remained. ⇒<u>There was region that was not well</u> <u>treated by chemical substance</u> Fig. 2 Color change in compact composed of raw material with chemical treatment.

This was considered to be due to the presence of the cell walls that was not well chemically treated in the bulk wood before compressed. Thus, it is necessary to control the chemical treatment so that the cell walls in the raw material are adequately filled with the chemical substance.

We noticed the conditioning process (Figure 1(ii)) as the important process in which the untreated amorphous structure may stabilize (Figure 3). Just before the conditioning process (Figure 3(i)), in the amorphous structure in cell walls, there exists not only the chemical substance but also the solvent, which causes the unstable state of the amorphous structure. Under some atmospheric state in the conditioning process (Figure 3(ii)), chemical substance is suggested to diffuse from cell cavities into cell walls and replaces the solvent in cell walls (A.J. Stamm (1956) Forest Products Journal, Vol.6, No.5, pp. 201-204). The appropriate atmospheric state, relative humidity (RH) and temperature, under which the substance is well diffused and replace the solvent, however, has not yet been clarified. If the atmospheric state was well controlled, it was expected that chemical substance will well diffuse into cell walls and replace the solvent in cell walls, and thus cell walls will adequately filled with chemical substance.

In this seminar, the effect of RH and temperature in the conditioning on diffusion of chemical substance into cell walls will be introduced when the polyethylene glycol (PEG 1540) is employed as chemical substance. The mechanism of the substance diffusion will be discussed to plan the strategy to fulfill the cell walls with the substance.

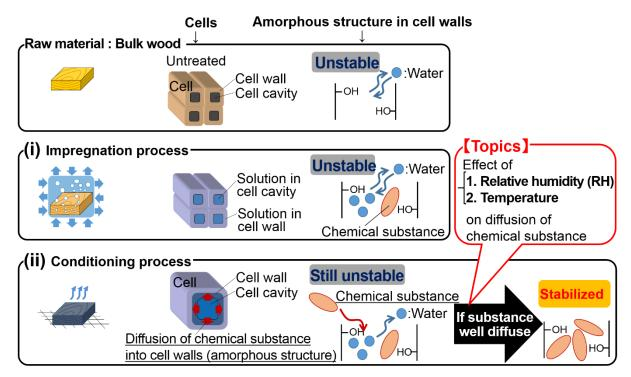


Fig. 3 Importance and topics of conditioning process for treating the unstable amorphous region adequately with chemical substance.